





Building Early Sentences Therapy





Listen to Learn
Homework Booklet



Homework guide

These homework packs have been designed to support the language skills your child is learning during the BEST sessions by giving them extra listening opportunities in a different setting. There is one booklet for each of the 16 BEST sessions containing the same

"Let's look at some pictures together!"

sentences used in the session. Try to spend **5-10 minutes each day** (or as often as you can!) going through the booklets with your child. You can scan the QR code at the bottom for a video showing what to do and follow the tips below. Make sure your child's teacher gives you a new homework booklet after each BEST session.

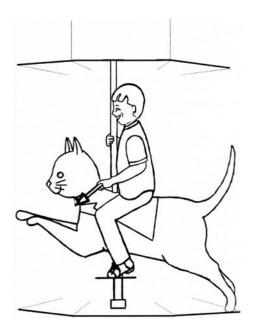
- Point to each picture in turn and leave a short gap to see if your child wants to describe the
 picture, but don't ask them to describe it.
- If your child describes the picture but misses out a word or
 uses an incorrect word don't correct it. Give praise for
 any attempts and then say the correct sentence in full
 after your child has spoken. The most important thing
 is that your child hears the full sentence.

Child: "Girl sitting" Adult: "Yes! The girl is sitting."

- If your child says nothing don't prompt them, just say the full sentence.
- It is important that you do not ask your child to repeat the sentence after you have spoken.
- Your child does not have to be looking at you or at the pictures, as long as they can hear the sentence.



Set D — Riding



The boy is riding a cat



The boy is riding a horse




The boy is riding a bike



The baby is riding a bike




Set D — Smelling



The baby is smelling an apple



The baby is smelling a flower



The baby is smelling an orange



The baby is smelling a banana



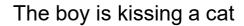



The baby is smelling a sock

The baby is smelling a carrot

Set E—Kissing







The boy is kissing a horse





The boy is kissing a teddy



The boy is kissing a baby



The girl is kissing a baby



Set E—Hugging



The girl is hugging a horse



The girl is hugging a teddy



The girl is hugging a baby



The girl is hugging a cat



Set H—Pouring





milk into a shoe



The baby is pouring milk into a box



The baby is pouring juice into a cup





The baby is pouring juice into a shoe



The baby is pouring juice into a box





Well Done!

You looked and listened really well

You deserve a high-five!



Cut out this star and stick it on your track

It goes on number 9. It looks

like this:

